





European judicial systems Efficiency and quality of justice 2020 edition (2018 data)



Update: 14/10/2020



The European Commission for the Efficiency of Justice (CEPEJ)

Unique body composed by qualified experts from the 47 member States of the CoE

Develops tools and proposes concrete measures to improve efficiency and quality of the public service of justice by:

COUNCIL OF EUROPE

Promoting the effective implementation of instruments for the organisation of justice

Ensuring public policies concerning courts take into account the needs of the justice system users

Offering States effective solution to prevent violations of Art. 6 of the European Convetion on Human Rights

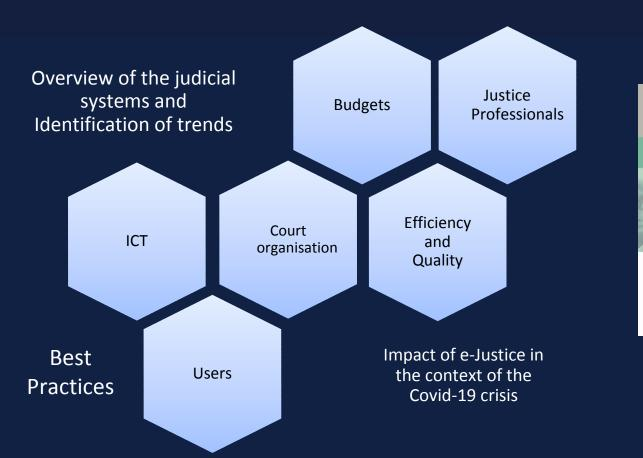






Commission européenne pour l'efficacité de la justice

Tables, graphs and analyses (Part 1)



European judicial systems CPE J Evaluation Report

C

Barners Create and Streets





Commission européenne pour l'efficacité de la justice

Country profiles (Part 2)

					FR	AN	CE								
- ~	-			CPproph M			Ang grans served safety				Bala		**		
ten en Tanner en				Party Baser				Second page							
-		£					•								
ter beige staff	**			1, 144	***		•	-			_	-	_		
heamlers	*	£		L tapent	184	F									
ter prosider del	-	۴.,		L Permited		1.		Assesses				_	_		
			test Term	faarilaan dool a			uu								
Recuired								STippedor			_			_	
and the second se	7	tait mine a'aip	×	- interest	h a shek	-		Parlament nin	68%	48					
	the state of the s			-		b a shak wak a 4			(Rister,	43		•	- Ç.		
	ik en anfank mein a efinigen					(Committee of the local data	1000	U U			-		
	the barrent and					- <u>-</u>			-		-	<u> </u>			
Averagine primits	And the second s			- Passela ellete	Pasarilas celaria Colaria la provadan Visan d' apprisent			1	ADMON	u			۳.		
	-	pando halada		-	Coloria in pass milita	alar Ya'ada	-	(minuter-	-	43					
	-	permitter.	-	-	Crients to your	alar Yalama		and and	-	u				2	
	-	pendin Assess	-	-	Column in succession	de lesses	-	1	-	u				2	
	100	persise beigning	-	-	-	aller högette		Petities suggest		-		•	1		
	-	risi'e presiden	-	-	One other is to	ponder		i i	(86)44				٠	~	
	-	de energia	<u> </u>		No. And Advances	-	_ <u>~</u>		ADBOH	44					

Information on resources, salaries, recruitment and promotion of judges and prosecutors

Efficiency: Clearance Rate (CR) and Disposition Time (DT)

Development of ICTs


Use of the median to situate a country in an European perspective



cepej European Commission

européenne pour l'efficacité de la justice

- Qualitative and Quantitative data collected since 2010
- Countries' comments
- New: Efficiency Dashboard
- New: Extended country profile

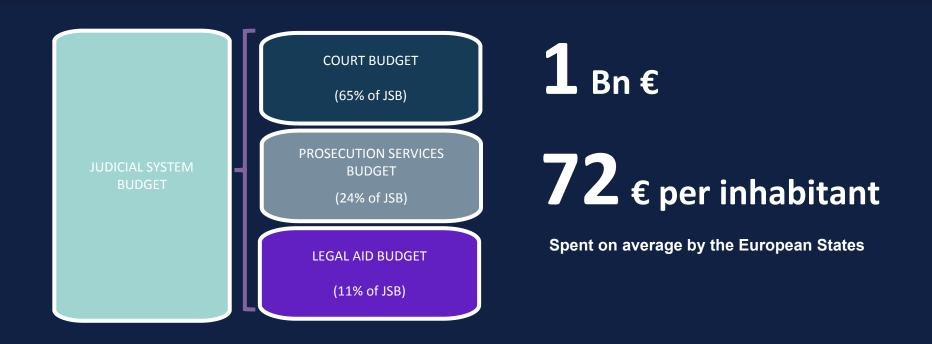






Commission
européenne
our l'efficacité
le la justice

JUDICIAL SYSTEM BUDGET







Commission
européenne
pour l'efficacité
de la justice

JUDICIAL SYSTEM BUDGET

Judicial System Budget in € per inhabitant and GDP per inhabitant





0.33% of gdp





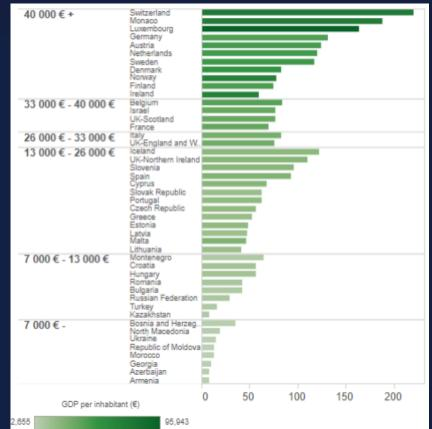
Commission européenne pour l'efficacité de la justice

Which countries invest the most in their judicial systems?

Countries with higher GDP per capita



invest more € per inhabitant



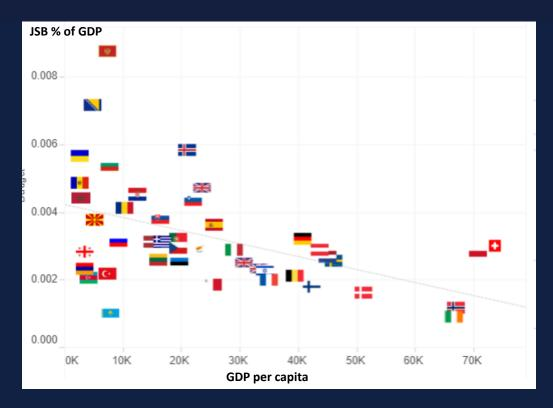




de la justice

of Justice

Which countries invest the most in their judicial systems?



Countries with lower GDP per capita



invest more as % of GDP

0.88% in Montenegro

0.72% in Bosnia and Herzegovina



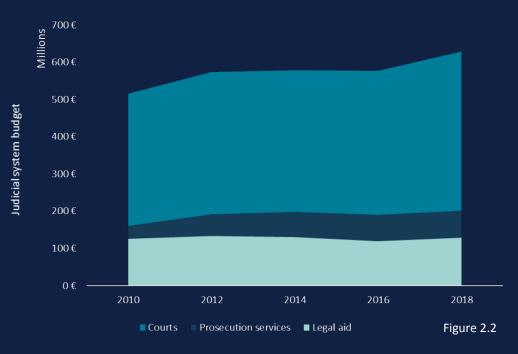


Commission
européenne
pour l'efficacité
de la justice

Evolution of average approved judicial system budget



Between 2010 and 2018



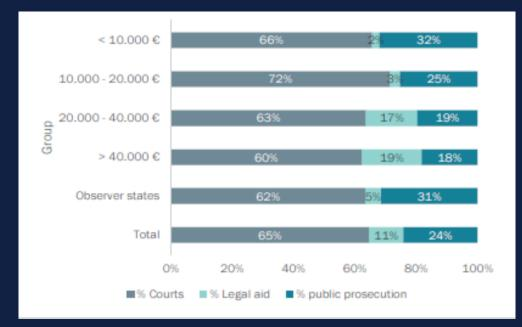




de la justice

of Justice

Components of the judicial system budget



- Less wealthy countries invest proportionally more on prosecution services (32% on average)
- Countries with higher GDP per capita spend relatively more in legal aid (19% on average)

Figure 2.6





Commission européenne pour l'efficacité de la justice

Budget allocated to Courts

Budget allocated to courts seems to be related to:

- Wealth of a country
- Number of courts (66% spent on salaries)

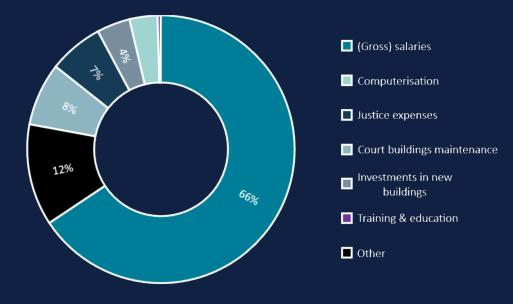


Figure 2.13

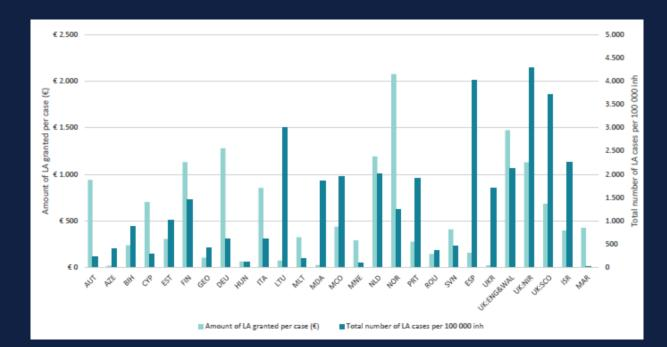




Commission européenne pour l'efficacité de la justice

Legal Aid

All countries have implemented a legal aid system in criminal and other than criminal matters in compliance with the requirements of the European Convention on Human Rights and the case-law of the European Court



Some countries tend to have a low cost per legal aid case and a high number of cases granted legal aid, while others choose to provide a higher amount for a smaller number of cases





Commission
uropéenne
our l'efficacité
le la justice

JUSTICE PROFESSIONALS: Judges



21 judges per 100 000 inhabitants on average





Commission européenne pour l'efficacité de la justice

JUSTICE PROFESSIONALS: prosecutors

Statutorily Independent in **31** States

> 3 cases per 100 inhabitants

12 Prosecutors per 100 000 inhabitants

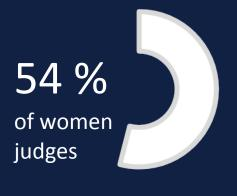






Commission européenne pour l'efficacité de la justice

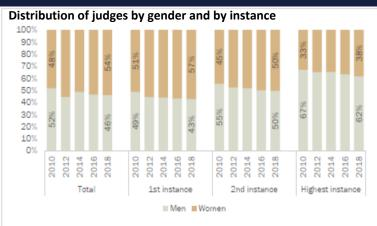
GENDER EQUALITY: Judges / Court presidents



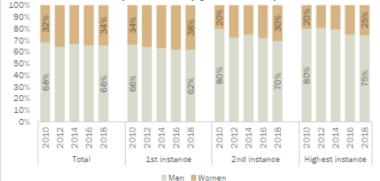
34 % of female court president

S






Distribution of court presidents by gender and by instance





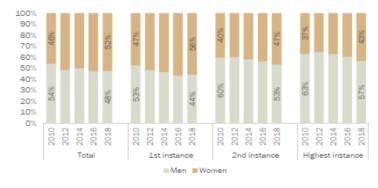


Commission européenne pour l'efficacité de la justice

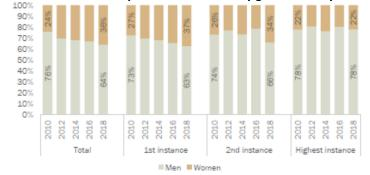
GENDER EQUALITY: Prosecutors / Heads of prosecution offices



Distribution of public prosecutors by gender and by instance



Distribution of heads of prosecution offices by gender and by instance



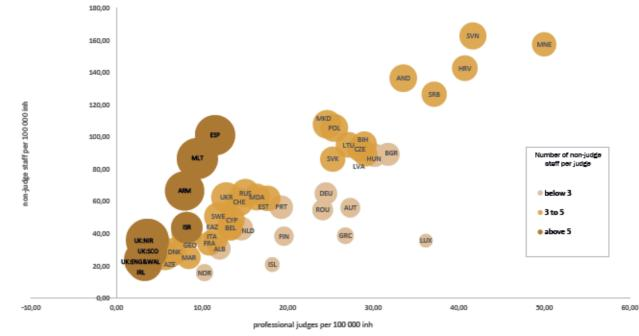




ommission
uropéenne
our l'efficacité
e la justice

JUSTICE PROFESSIONALS: Non-judge staff

Number of non-judge staff per 100 000 inhabitants compared to the number of professional judges per 100 000 inhabitants; number of non-judge staff per professional judge



Ratio between non – judge staff and professional judges

1 in Luxembourg

10 in Northern Ireland





Commission européenne pour l'efficacité de la justice

JUSTICE PROFESSIONALS: Salaries of judges and prosecutors

<u>Judges</u>



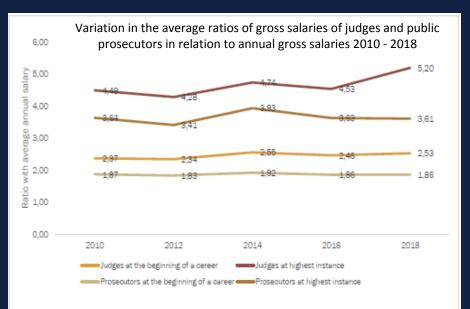


Figure 3.38





Commission européenne pour l'efficacité de la justice

JUSTICE PROFESSIONALS:

Lawyers

164 Per 100 000 inhabitants

+ 27% Between 2010 and 2018





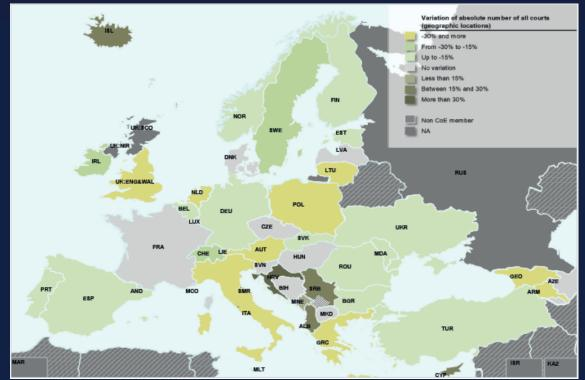


cepej

Commission européenne pour l'efficacité de la justice

2010 -> 2018

General reduction of courts in Europe



-19%

On average for the 1st instance courts of general jurisdition

-10%

On average for the absolute number of all courts (geographic locations)

Map 4.1.6: Variation of absolute number of all courts (geographic locations), 2010 - 2018



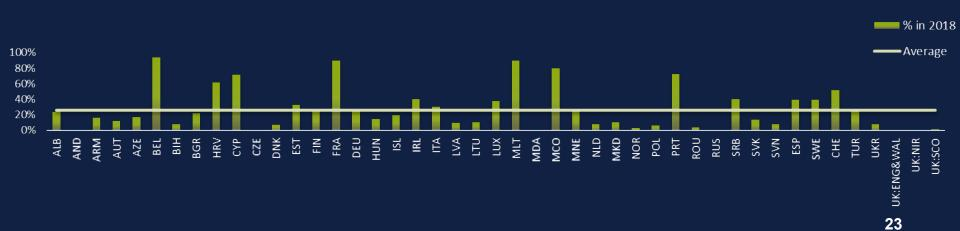


Commission européenne pour l'efficacité de la justice

SPECIALISED COURTS

Partipation of first instance specialised courts within the total number of first instance courts (legal entities)







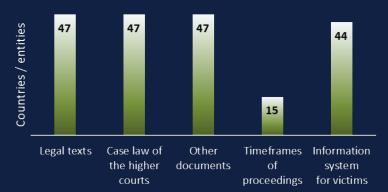
Commission européenne pour l'efficacité de la justice

COURT USERS

COUNCIL OF EUROPE

CONSEIL DE L'EUROPE

- Most of the States provide information to users (in particular to vulnerable categories)
- 43 States have compliaint procedures
- € 6 353 is the average amount of compensation in 2018





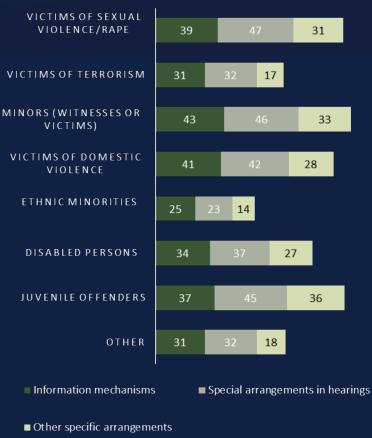



Figure 4.2.2



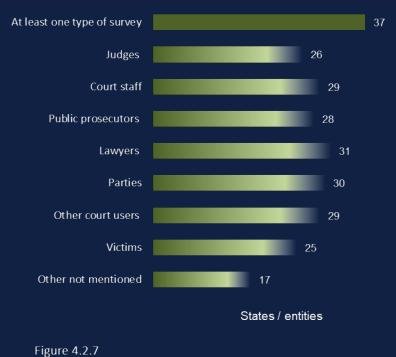


Commission européenne pour l'efficacité de la justice

COURT USERS



Existence of surveys to measure the trust in justice and the satisfaction with the services delivered by the judicial system







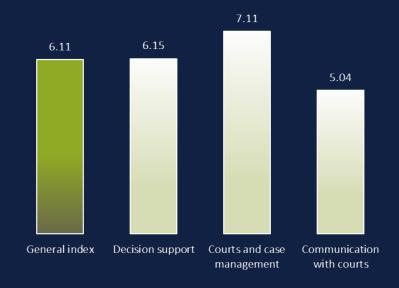
Commission européenne pour l'efficacité de la justice

Infomation and Communication technology (ICT)

General ICT index varies among States/entities

1.52 In Cyprus 1 9.79 In Latvia

Average Total ICT Deployment Rate and per category in 2018

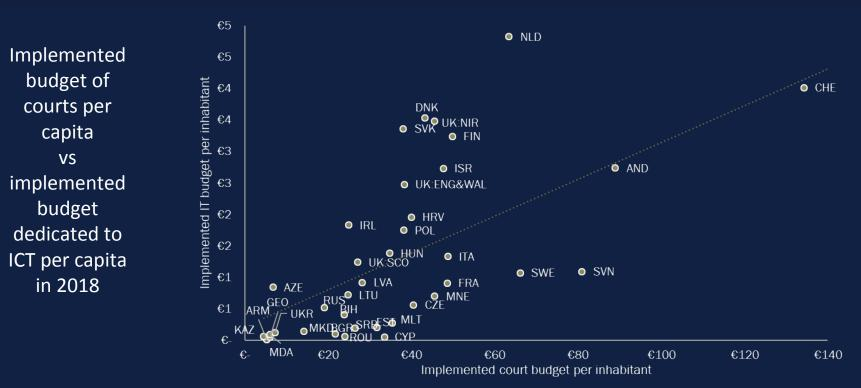






Commission européenne pour l'efficacité de la justice

Infomation and Communication technology (ICT)



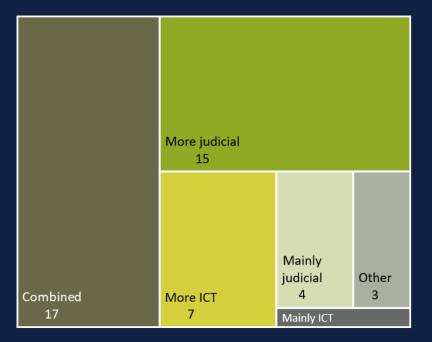


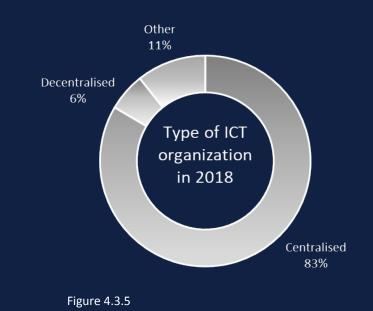


Commission européenne pour l'efficacité de la justice

Infomation and Communication technology (ICT)

Leadership in governing of ICT in 2018





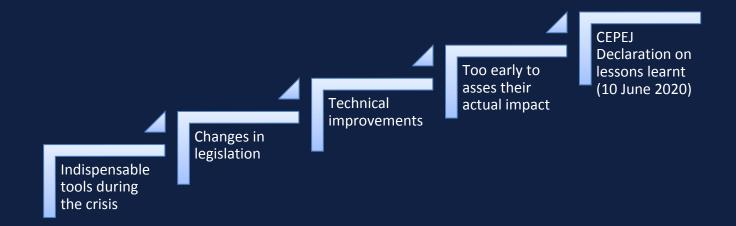




de la justice

of Justice

Justice in the context of Covid-19 crisis







européenne pour l'efficacité de la justice

EFFICIENCY



Disposition Time by area of law in 2018 (median in days)

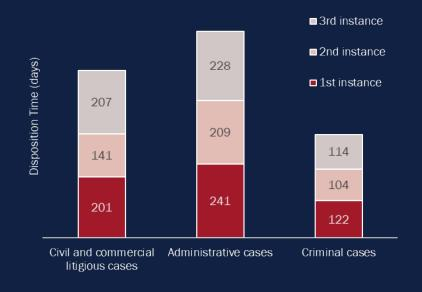
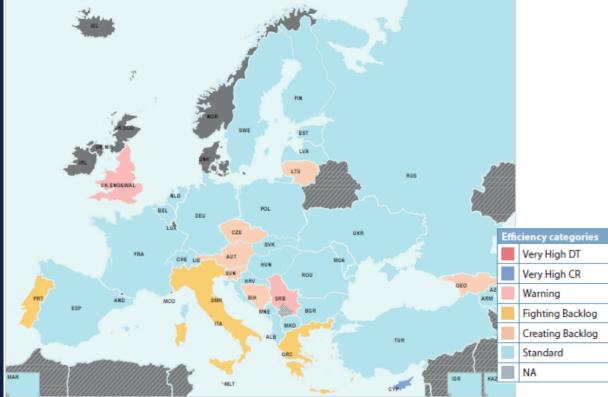


Figure 5.2





Efficiency categories for first instance administrative cases in 2018



Cepej European Commission Commission européenne for the Efficiency of Justice de la justice

Courts least efficient for first instance Administrative cases

241 days in first instance courts

209 days

228 days In third instance courts





Commission
européenne
our l'efficacité
le la justice

EFFICIENCY: Asylum Seekers and Aliens' cases

291 443 cases

- 8 % than in 2016

In Germany $\Rightarrow 149593$

+ 84% aliens' cases







Commission européenne pour l'efficacité de la justice



- Presentation Notes link
- Special report link
- Part 1: Tables, graphs and analysis
- Part 2: Country Profiles
- Part 3: <u>CEPEJ-STAT database</u>







Commission européenne pour l'efficacité de la justice

Thank you



f CEPEJ Council of Europe

http://www.coe.int/cepej/



COUNCIL OF EUROPE



European Commission for the Efficiency of Justice Commission européenne pour l'efficacité de la justice